CS 318 Principles of Operating Systems

Fall 2022

Lecture 10: Virtual Memory



Prof. Ryan Huang

Administrivia

Lab 2 is out

- Due Friday 10/21 11:59 pm
- Start early!

Lab 2 overview session

- Today 7pm at Malone 228

Memory Management

Next few lectures are going to cover memory management

Goals of memory management

Mechanisms

- Physical and virtual addressing (1)
- Techniques: partitioning, paging, segmentation (1)
- Page table management, TLBs, VM tricks (2)

Policies

- Page replacement algorithms (3)

Lecture Overview

Virtual memory warm-up

Survey techniques for implementing virtual memory

- Fixed and variable partitioning
- Paging
- Segmentation

Focus on hardware support and lookup procedure

Virtual Memory

The abstraction that the OS provides for managing memory

- VM enables a program to execute with less physical memory than it "needs"

How?

- Many programs do not need all of their code and data at once (or ever)
- OS will adjust memory allocation to a process based upon its behavior
- VM requires hardware support and OS management algorithms to pull it off

Let's go back to the beginning...

In the beginning...

Rewind to the days of "second-generation" computers

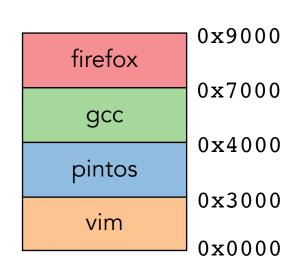
- Programs use physical addresses directly
- OS loads job, runs it, unloads it

Multiprogramming changes all of this

- Want multiple processes in memory at once

Consider multiprogramming on physical memory

- What happens if pintos needs to expand?
- If vim needs more memory than is on the machine?
- If pintos has an error and writes to address 0x7100?
- When does gcc have to know it will run at 0x4000?
- What if vim isn't using its memory?



Issues in Sharing Physical Memory

Protection

- A bug in one process can corrupt memory in another
- Must somehow prevent process A from trashing B's memory
- Also prevent A from even observing B's memory (ssh-agent)

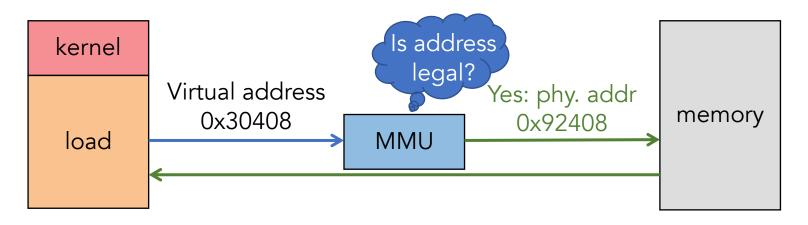
Transparency

- A process shouldn't require particular physical memory bits
- Yet processes often require large amounts of contiguous memory (for stack, large data structures, etc.)

Resource exhaustion

- Programmers typically assume machine has "enough" memory
- Sum of sizes of all processes often greater than physical memory

Virtual Memory Goals



Give each program its own virtual address space

- At runtime, Memory-Management Unit (MMU) relocates each load/store
- Application doesn't see physical memory addresses

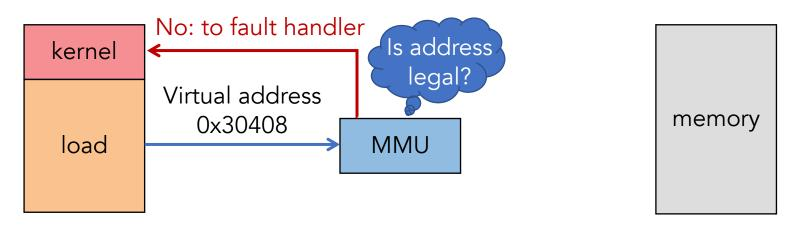
Enforce protection

- Prevent one app from messing with another's memory

And allow programs to see more memory than exists

- Somehow relocate some memory accesses to disk

Virtual Memory Goals



Give each program its own virtual address space

- At runtime, Memory-Management Unit (MMU) relocates each load/store
- Application doesn't see physical memory addresses

Enforce protection

- Prevent one app from messing with another's memory

And allow programs to see more memory than exists

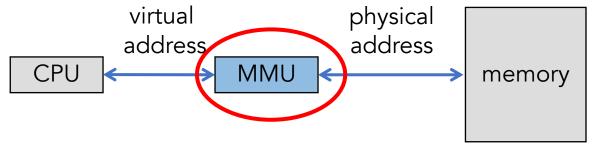
- Somehow relocate some memory accesses to disk

Definitions

Programs load/store to virtual addresses

Actual memory uses physical addresses

VM Hardware is Memory Management Unit (MMU)



- Usually part of CPU
 - Configured through privileged instructions
- Translates from virtual to physical addresses
- Gives per-process view of memory called address space

Virtual Memory Advantages

Can re-locate program while running

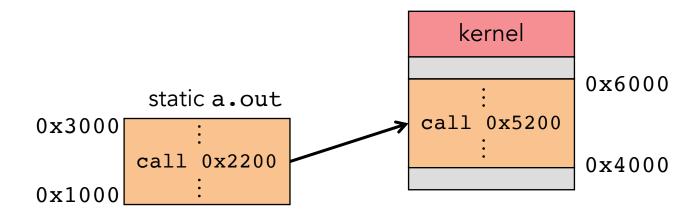
- Run partially in memory, partially on disk

Most of a process's memory may be idle (80/20 rule)

- Write idle parts to disk until needed
- Let other processes use memory of idle part
- Like CPU virtualization: when process not using CPU, switch (Not using a memory region? switch it to another process)

Challenge: VM = extra layer, could be slow

Idea 1: Load-time Linking



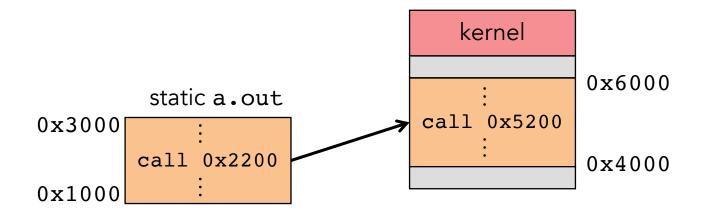
Linker patches long jump addresses (e.g., call printf)

Idea: link when process executed, not at compile time

- Determine where process will reside in memory
- Adjust all references within program (using addition)

Problems?

Idea 1: Load-time Linking



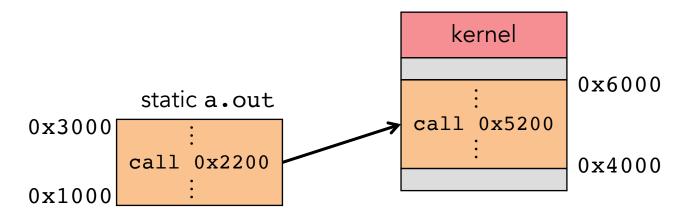
Linker patches long jump addresses (e.g., call printf)

Idea: link when process executed, not at compile time

Problems?

- Patching required for each run, time-consuming
- How to move once already in memory?
- What if no contiguous free region fits program?

Idea 2: Base + Bound Register



Two special privileged registers: base and bound

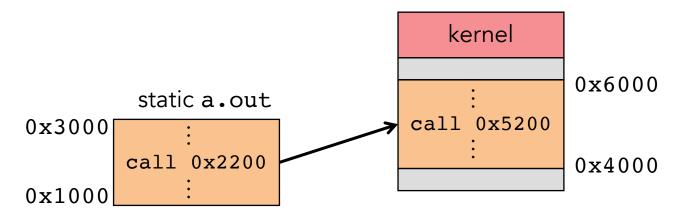
On each load/store/jump:

- Physical address = virtual address + base
- Check $0 \le virtual address < bound, else trap to kernel$

How to move process in memory?

What happens on context switch?

Idea 2: Base + Bound Register



Two special privileged registers: base and bound

On each load/store/jump:

How to move process in memory?

- Change base register

What happens on context switch?

- OS must re-load base and bound register

Base + Bound Trade-offs

Advantages

- Cheap in terms of hardware: only two registers
- Cheap in terms of cycles: do add and compare in parallel
- Examples: Cray-1 used this scheme

Disadvantages

Base + Bound Trade-offs

Advantages

- Cheap in terms of hardware: only two registers
- Cheap in terms of cycles: do add and compare in parallel
- Examples: Cray-1 used this scheme

Disadvantages

- Growing a process is expensive or impossible
- No way to share code or data (E.g., two copies of bochs, both running pintos)

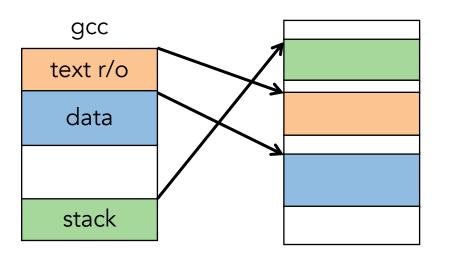
free space

pintos2

gcc

pintos1

Idea 3: Segmentation

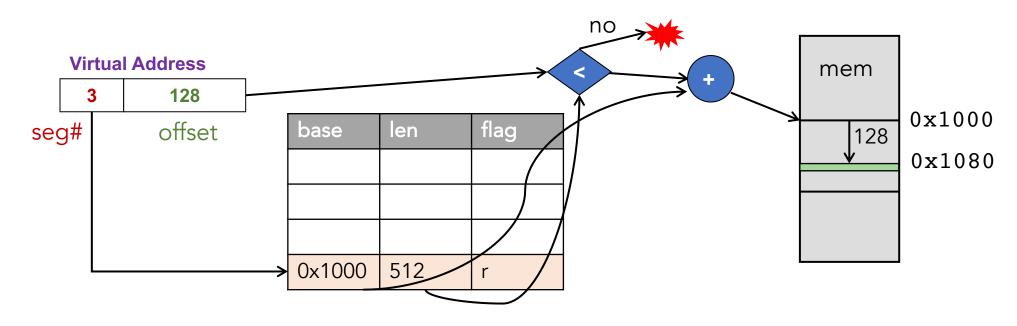


Let processes have many base/bound regs

- Address space built from many segments
- Can share/protect memory at segment granularity

Must specify segment as part of virtual address

Segmentation Mechanics



Each process has a segment table

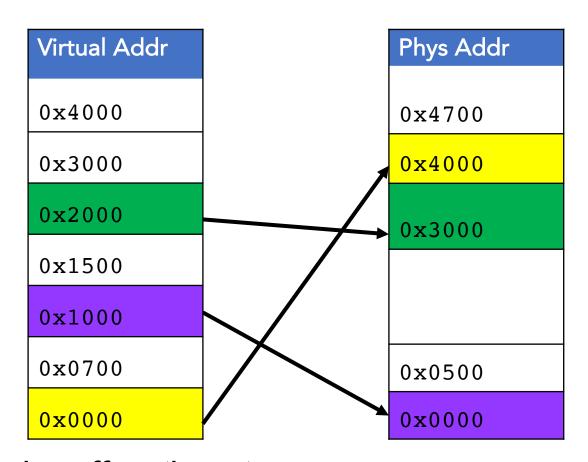
Each virtual address indicates a segment and offset:

- Top bits of addr select segment, low bits select offset
- x86 stores segment #s in registers (CS, DS, SS, ES, FS, GS)

Segmentation Example

Segment	Base	Bound	RW
0	0x4000	0x6ff	10
1	0x0000	0x4ff	11
2	0x3000	0xfff	11
3			00

segment table



- 2-bit segment number (1st digit), 12 bit offset (last 3)
 - Where is 0x0240? 0x1108? 0x265c? 0x3002? 0x1600?

Segmentation Trade-offs

Advantages

- Multiple segments per process
- Can easily share memory! (how?)
- Don't need entire process in memory

Disadvantages

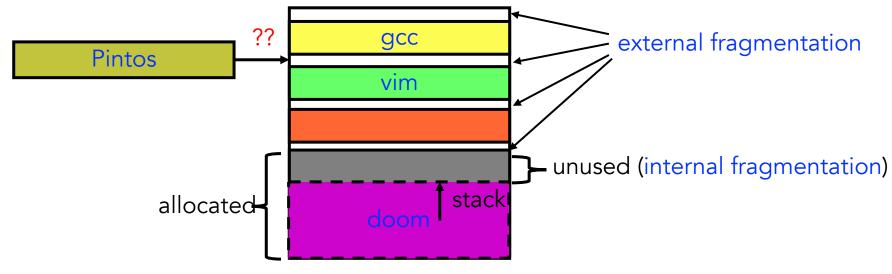
- Requires translation hardware, which could limit performance
- Segments not completely transparent to program
 - e.g., default segment faster or uses shorter instruction
- n byte segment needs n contiguous bytes of physical memory
- Makes fragmentation a real problem.

Fragmentation

Fragmentation ⇒ Inability to use free memory

Over time:

- many small holes (external fragmentation)
- no external holes, but force internal waste (internal fragmentation)



10/3/22 CS 318 – Lecture 10 – Virtual Memory I

Idea 4: Paging

Divide memory up into fixed-size pages

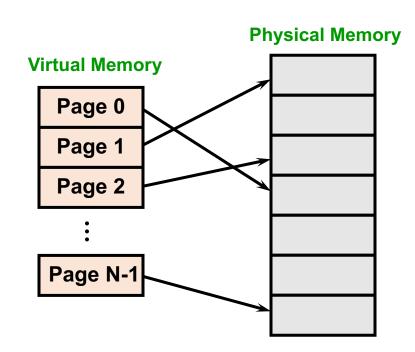
- Eliminates external fragmentation

Map virtual pages to physical pages

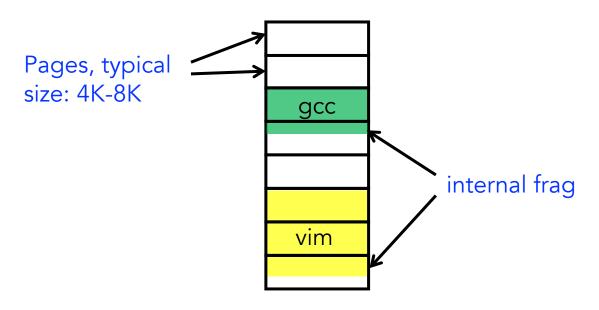
- Each process has separate mapping

Allow OS to gain control on certain operations

- Read-only pages trap to OS on write
- Invalid pages trap to OS on read or write
- OS can change mapping and resume application



Paging Trade-offs

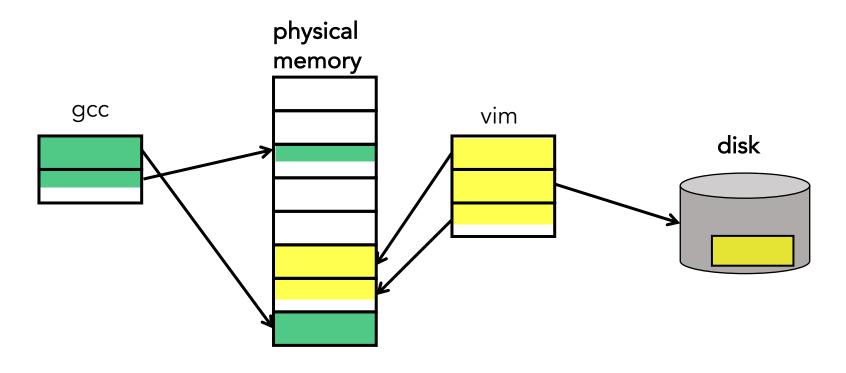


Eliminates external fragmentation

Simplifies allocation, free, and backing storage (swap)

Average internal fragmentation of .5 pages per "segment"

Simplified Allocation



Allocate any physical page to any process

Can store idle virtual pages on disk

Paging Data Structures

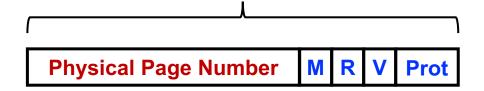
Pages are fixed size, e.g., 4K

- Virtual address has two parts: virtual page number and offset
- Least significant 12 (log_24k) bits of address are page offset
- Most significant bits are page number

Page tables

- Map virtual page number (VPN) to physical page number (PPN)
 - VPN is the index into the table that determines PPN
 - PPN also called page frame number
- Also includes bits for protection, validity, etc.
- One page table entry (PTE) per page in virtual address space

Page Table Entries (PTEs)



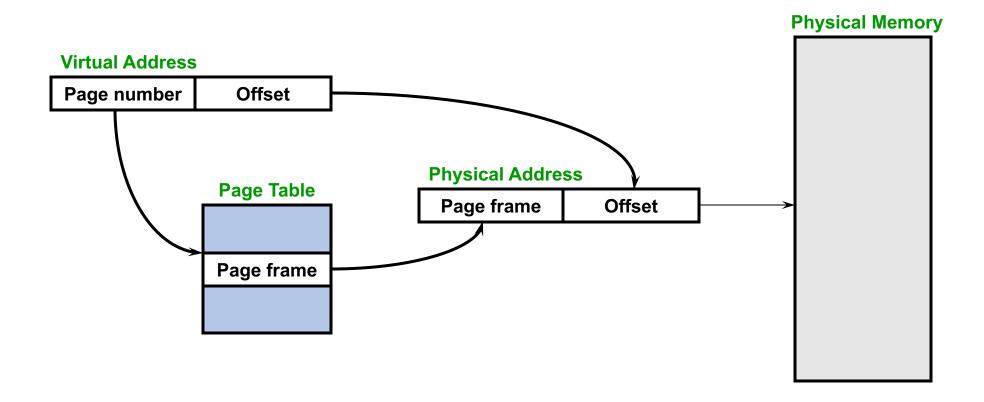
Page table entries control mapping

- The Physical page number (PPN) determines physical page
- The Modify bit says whether or not the page has been written
 - It is set when a write to the page occurs
- The Reference bit says whether the page has been accessed
 - It is set when a read or write to the page occurs
- The Valid bit says whether or not the PTE can be used

Why the PTEs do not store Virtual Page Number (VPN)?

- It is checked each time the virtual address is used
- The Protection bits say what operations are allowed on page
 - Read, write, execute


Page Lookups



Paging Example

32-bit machines, pages are 4KB-sized

Virtual Address



What is the maximum number of VPNs?

Virtual address is 0x7468

0x7468



Page Table

VPN	Prot	• • •
0x2	r	

Physical Address

Paging Advantages

Easy to allocate memory

- Memory comes from a free list of fixed size chunks
- Allocating a page is just removing it from the list
- External fragmentation not a problem

Easy to swap out chunks of a program

- All chunks are the same size
- Use valid bit to detect references to swapped pages
- Pages are a convenient multiple of the disk block size

Paging Limitations

Can still have internal fragmentation

- Process may not use memory in multiples of a page

Memory reference overhead

- 2 or more references per address lookup (page table, then memory)
- Solution use a hardware cache of lookups (more later)

Memory required to hold page table can be significant

- Need one PTE per page
- 32 bit address space w/ 4KB pages = 2^{20} PTEs
- 4 bytes/PTE = 4MB/page table
- 25 processes = 100MB just for page tables!
- Solution multi-level page tables (more later)

x86 Paging

Paging enabled by bits in a control register (%cr0)

- Only privileged OS code can manipulate control registers

Normally 4KB pages

%cr3: points to 4KB page directory

- See pagedir_activate() in Pintos userprog/pagedir.c

x86 Paging and Segmentation

x86 architecture supports both paging and segmentation

- Segment register base + pointer val = *linear address*
- Page translation happens on linear addresses

Two levels of protection and translation check

- Segmentation model has four privilege levels (CPL 0-3)
- Paging only two, so 0-2 = kernel, 3 = user

Why do you want both paging and segmentation?

Why Want Both Paging and Segmentation?

Short answer: You don't – just adds overhead

- Most OSes use "flat mode" set base = 0, bounds = 0xffffffff in all segment registers, then forget about it
- x86-64 architecture removes much segmentation support

Long answer: Has some fringe/incidental uses

- Use segments for logically related units + pages to partition segments into fixed size chunks
 - Tend to be complex
- VMware runs guest OS in CPL 1 to trap stack faults

Where Does the OS Live in Memory?

In its own address space?

- Can't do this on most hardware (e.g., syscall instruction won't switch address spaces)
- Also would make it harder to parse syscall arguments passed as pointers

So in the same address space as process

- Use protection bits to prohibit user code from writing kernel
- Recent Spectre and Meltdown CPU attacks force OSes to reconsider this [1]

Typically all kernel text, most data at same virtual address in every address space

- On x86, must manually set up page tables for this

Questions to ponder

- Does the kernel have to use VAs during its execution as well?
- If so, how can OS setup page tables for processes?

[1]: https://lwn.net/Articles/743265/

Summary

Virtual memory

- Processes use virtual addresses
- OS + hardware translates virtual address into physical addresses

Various techniques

- Load-time Linking requires patching for each run
- Base + Bounds cheap, but difficult to grow and cannot share
- Segmentation manage in chunks from user's perspective
- Paging use small, fixed size chunks, efficient for OS
- Combine paging and segmentation

Next time...

Chapters 19, 20